

Extension Educator Promotion Procedures for Field and State Specialists



Contents

Α.	Promotion in the Extension Educator Ranking System	1
	Composition of the Promotion Committee for Field and State Specialists	
C.	Promotion of Extension Educator Instructor to Assistant Extension Educator	2
D.	Expectations of Nominee, Program Team Leader and Committee	3
	Chronological Sequence of Promotion Process with Deadlines	
	Notification Procedure	
	Appeal Procedure	
	Portfolio Structure	

A. Promotion in the Extension Educator Ranking System

The Extension Educator Ranking System for field and state specialists was approved by the USNH Board of Trustees in 1977. The Extension Educator Ranking System is parallel to the faculty ranking system; however, it has different criteria for promotion reflecting the specific job responsibilities of an Extension Educator. While it does not provide tenure, the Extension Educator Ranking System does provide a career-oriented promotion system based on demonstrated program accomplishments, subject matter competency, and professional leadership in one's field.

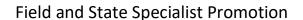
To maintain the integrity of the Extension Educator Ranking System, we have a responsibility to uphold standards for promotion from one rank to another. The promotion system is a career track ranking system based on cumulative excellence over time and not a system for recognition and reward. As an Extension Educator, it is important to view the criteria for promotion as standards to be met, both in cumulative excellence and in time, prior to being considered for promotion.

In 2002, the Extension faculty designation was approved for Extension state specialists formally affiliated with academic departments. While these individuals maintain a dual title as both Extension state specialists and Extension faculty, they are officially employees of Extension with classification within the Extension Educator Ranking System. As such, Extension faculty are governed by Extension educator promotion policies and standards as outlined in these procedures.

B. Composition of the Promotion Committee for Field and State Specialists

The promotion committee for field and state specialists shall be comprised of seven representatives. Membership will include four field specialists and three state specialists. Committee members will represent the five Extension program areas, with a maximum of two members representing the same program team, except when there are not sufficient eligible persons from a given program team as outlined below. The seven members must hold the rank of associate or full Extension Educator and will be appointed by the director of Extension in collaboration with the associate director and program team leaders. Three years of service with UNH Extension is required, regardless of rank, before election to the promotion committee. The members of the promotion committee will select a chairperson and recorder.

Revised April 2024 Page 1 of 10





In a year when there are not at least two eligible persons from a program team holding associate or full Extension Educator rank, eligible associate or full Extension Educators from another program team can serve. If the committee cannot be filled with eligible associate or full Extension Educators, the director of Extension will identify the remaining committee members.

Academic departments do not hold membership on the promotion committee. In cases where a state specialist with Extension faculty designation is under consideration for promotion, departmental input will be provided using the Extension Faculty Promotion Evaluation by Department Chair form. If a department chair expresses a desire for departmental representation on the promotion committee, they can request to have a representative meet with the promotion committee during discussions of the nominee's candidacy and qualifications. The departmental representative does not have voting privileges. A request for such participation should be made through the nominee's program team leader.

The term of service for promotion committee members is three years. Members may serve two consecutive three-year terms. Terms begin July 1. Returning members must sit out one full term (three years) prior to being considered again.

Extension administration has authority to make exceptions when there is a shortage of potential members who meet qualifications.

C. Promotion of Extension Educator Instructor to Assistant Extension Educator

This section pertains to Extension field specialists only. Under current UNH Extension Educator Promotion Policy, field specialists may be promoted by administrative action from Extension Educator Instructor to Assistant Extension Educator under the following criteria:

- 1. An individual with a master's degree but no relevant experience is initially appointed Extension Educator Instructor. They are eligible for promotion to Assistant Extension Educator by administrative action upon completion of two years of successful experience in Extension.
- 2. In cases where a suitable candidate with a master's degree cannot be recruited to fill a vacant position, an individual with a bachelor's degree related to the program discipline and at least three years of relevant experience will be considered. If hired, they are appointed as Extension Educator Instructor. Continued employment is contingent on their obtaining a master's degree within seven years. When the master's degree is earned, these individuals are eligible for promotion to Assistant Extension Educator by administrative action.

Promotion from instructor to assistant does not involve a promotion committee. The individual will provide the necessary information by completing the <u>Promotion Information Record for Instructor to Assistant</u> form and submitting it to their program team leader who will sign and submit the form to the director of Extension and copy the associate director. A recommendation written by the director will be submitted to the UNH provost and UNH president.

Revised April 2024 Page 2 of 10



The effective date of this promotion is July 1 following the completion of the degree requirement.

D. Expectations of Nominee, Program Team Leader and Committee

- 1. All individuals being considered for promotion must provide their program team leader detailed evidence of program accomplishments, subject matter competency, professional development, leadership, service, and professional achievements. It is the program team leader's responsibility to provide the promotion committee with the completed promotion portfolio containing all required documentation and letters of recommendation on or before November 1. If November 1 is a weekend, the portfolio will be due on or before the Monday immediately following November 1.
- 2. Completing the portfolio requires a substantial amount of work by the nominee, supervisor and program team leader. For this reason, the nominee and program team leader should agree to a timeline with due dates for each section of the portfolio so the program team leader has adequate time to review materials and the nominee has adequate time to respond to the program team leader's constructive critique. It is the responsibility of both the nominee and program team leader to work together to establish a timeline with due dates and meet all deadlines. If the nominee is not meeting their deadlines and/or the program team leader deems that the material provided is not of satisfactory quality after feedback has been received and revisions made, the program team leader may recommend that the nominee withdraw from promotion consideration and re-apply in the future. If the program team leader is not meeting their deadlines and/or the nominee believes they are not receiving sufficient guidance and the situation does not improve after the nominee addresses their concerns with the program team leader, the nominee may contact the associate director with their concerns.
- 3. The names of the candidates and all proceedings of the promotion committee are confidential. At no time should individuals applying for promotion contact individual members of the promotion committee or be referred to individual promotion committee members for additional information regarding promotion.
- 4. If clarification is needed on any component of the portfolio during committee deliberation, the promotion committee chair will contact the program team leader in writing, describing the committee's question(s)/concern(s) and requesting a written response to share with the committee. No promotion committee member other than the chair will contact the program team leader regarding the portfolio or candidate.
- 5. If the candidate is Extension faculty, the department chair may request through the program team leader that a representative of the department meet with the promotion committee. If such a request is made, the promotion committee must include the department representative during its discussion of the candidate's candidacy and qualifications. The department representative does not have voting privileges.

Revised April 2024 Page 3 of 10



E. Chronological Sequence of Promotion Process with Deadlines

See also <u>Promotion Process Timeline and Checklist for Field and State Specialists</u> on the Intranet for a more comprehensive timeline with a tracking checklist.

Date	Item
Spring	Program team leaders notify staff who are eligible to be nominated for promotion, and in
	conjunction with the staff member determine who to nominate.
July 1	Program team leaders submit nominations to the project manager. Minimum time in rank by
	July 1 is verified and the <u>Promotion Nomination Form</u> is signed by the program team leader,
	nominee, and director of Extension. The only exceptions to minimum time in rank are
	documented at the time of hire and the documentation is included in the portfolio. The
	associate director and the nominee's supervisor, if different from the program team leader,
	are notified of the nomination. Program team leaders must also notify any promotion-eligible
	staff who are not being recommended and reason(s) must be stated.
July 15	Promotion-eligible staff who were not nominated by their program team leader may self-
-	nominate by submitting a <u>Promotion Nomination Form</u> to the director and associate director
	by July 15. The associate director notifies the program team leader.
September 1	 Three (3) professional colleague letters of recommendation: by September 1, the nominee submits names and contact information (mailing address, email address, and telephone number) of at least three professional colleagues familiar with their work to their program team leader. These can include Extension coworkers or colleagues outside Extension. The nominee should confirm each reference's willingness and ability to write a letter of recommendation. There is no restriction on a letter from a colleague who serves on the promotion committee. The program team leader will request these letters and submit them to the promotion committee. Six (6) clientele letters of recommendation: by September 1, the nominee submits names and contact information (mailing address, email address, and telephone number) of at least six clients with whom they have worked to their program team leader. Nominees applying for promotion to full Extension educator must submit at least one name from outside the state. The nominee should confirm each reference's willingness and ability to write a letter of recommendation. The program team leader will request these letters and submit them to the promotion committee. For Extension faculty, the program team leader asks the department chair to complete the Extension Faculty Promotion Evaluation by Department Chair. The department chair must also ask the college dean or director of the institute/unit with which the Extension faculty is affiliated to review and sign the evaluation. For Extension faculty with graduate faculty status, the program team leader will request a

Revised April 2024 Page 4 of 10



Field and State Specialist Promotion

Date	Item
October 1	 Program team leader completes the <u>Promotion Evaluation by Program Team Leader or Supervisor</u>. Program team leader verifies that all letters of recommendation have been received. If applicable, program team leader verifies that department chair and graduate school dean evaluations have been received.
November 1	Program team leader submits a pdf of the nominee's completed portfolio including all required documents to the project manager. The promotion committee will only review complete portfolios. All hyperlinks must be verified to be in working order after the portfolio is converted to pdf form. No edits to the promotion portfolio will be allowed after November 1.
December 31	Promotion committee submits written recommendations with justification, vote counts, and documents to the Extension director.
February	Director of Extension submits recommendations and portfolios to the UNH provost for review and notifies nominees of the recommendations.
March-April	Provost makes a recommendation to the UNH president.
June	Provost notifies the director of Extension of the final recommendations. The Extension director notifies the candidate, associate director, program team leader and supervisor, if applicable.
July 1	Promotions become effective at the start of the UNH fiscal year, July 1. Salary increases match those of the equivalent tenure-track faculty promotion increases (e.g., assistant to associate) in the AAUP-TT Collective Bargaining Agreement in effect at the time of promotion.

F. Notification Procedure

The director of Extension is responsible for notifying candidates of their promotion status. A nominee whose application for promotion is denied is eligible for re-nomination the following year. A copy of this notification (positive or negative) will be given to:

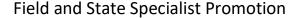
- Promotion committee
- Program team leader (and supervisor if different from program team leader)
- Associate director
- Department chair and dean if candidate is Extension faculty
- Dean of the Graduate School if candidate is graduate faculty

G. Appeal Procedure

At the time of official notification of promotion, nominees not approved for promotion will be informed in writing of the appeal process by the director of Extension. A copy of this notification will be sent to the chair of the promotion committee.

The nominee may request reconsideration of the recommendation made by the promotion committee, department chair or dean (if the candidate is Extension faculty), dean of the Graduate School (if the candidate is graduate faculty), director of Extension, and provost.

Revised April 2024 Page 5 of 10





The candidate must request a review in writing within ten (10) calendar days of the date on which the director notifies them that they may request a review. The request for review must explicitly state the grounds for the request and should be addressed to the Extension director. The director will designate an appropriate promotion review panel following procedures established by Extension and consisting of members who did not participate in the original review. On the basis of the case presented by the candidate and all material associated with the promotion package to date, the promotion review panel will decide if a review is justified. The appealer will be given an opportunity to respond to questions and comments but not to revise the portfolio.

If a review is deemed to be justified, the promotion review panel shall consider all promotion materials in the case, including all previous recommendations made by the parties who considered the case. Upon completing its review, the promotion review panel shall promptly submit its recommendation to the Extension director. The recommendation of the promotion review panel, the graduate dean (when the candidate is a member of the graduate faculty), and the Extension director shall be submitted by the Extension director to the provost and vice president for academic affairs with the rest of the promotion materials.

After the provost's review, the Extension director will notify the candidate, graduate dean (when the candidate is a member of the graduate faculty), department chairperson (when the candidate is a faculty member) and program team leader of the decision. There is no provision for further review. A nominee whose application for promotion is denied is eligible for re-nomination the following year.

It is the responsibility of the Extension director to keep the candidate, graduate dean (if applicable), promotion committee, review panel, department chair (if applicable) and supervisor informed of the outcome at each level of the review. The review procedure should be completed within one month of the candidate's submission of the request for review, or as soon as the University is able to complete it.

H. Portfolio Structure

NOTE: Nominees are evaluated for promotion solely on the contents of the portfolio. Worthy candidates have been denied promotion because their portfolio did not adequately demonstrate that their work met all the criteria. It is important to become familiar with the Extension Educator Ranking Chart and be sure that the portfolio provides clear evidence addressing each of the criteria at the relevant level.

Title Page

- Name
- Proposed rank
- Current rank and date of appointment
- Current job title, years in present position, campus or county location

Table of Contents

• Include hyperlinks to each section of the portfolio.

Revised April 2024 Page 6 of 10



Section I - Resume

Include education, relevant experience and accomplishments. Maximum one page.

Section II – Position Description

- Field or state specialist position description. This is the generic position description found on the Extension Intranet.
- Specific position description. This is the position description or addendum that details your specific job.
- If applicable, include the County Office Administrator and/or Area of Expertise chair position description(s). These are available on the Extension Intranet.

Section III - Major Program Accomplishments

A program is a collection of educational activities and resources you have built to achieve one or more specific outcomes. Choose three or four programs you have had a major role in developing, implementing, and evaluating. This should be the work you have spent most of your time on since your hire or last promotion, whichever is applicable.

NOTE: The major program accomplishments section should be <u>no longer than 35 pages in length</u>, using 11-point font. While writing 35 pages is perfectly OK, high-quality writing is valued more than reaching the maximum page limit.

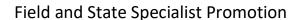
For each major program accomplishment, provide evidence of:

- Ability to apply needs assessment, both informal (observations, materials you have read, information shared by clients and stakeholders, etc.) and formal (surveys, key informant interviews, pre- and post-session evaluations, etc.).
- How program priorities were established. How did you determine which educational needs should be addressed with programming?
- Program design. Describe how and why you designed the program as you did.
- Implementation of each program. Talk about the activities (hands-on training, workshops, demonstration, research, symposiums, writing grant proposals, etc.) and educational materials (new curriculum, publications, web content, blogs, fact sheets, bulletins, newsletters, etc.) that collectively make up the program. Include how the program was marketed/promoted to audience(s) and how you learned from mistakes and changed methods.
- Evaluation methods used to determine learning and action outcomes. Explain social, environmental and/or economic impacts determined by the program evaluation. Explain how the program was adapted to better suit audience needs.

As you write about your major program accomplishments:

- Describe your personal contributions and accomplishments if a major program accomplishment was a team effort.
- Write about your work as if the reader knows nothing about your discipline. Avoid jargon, technical terms, abbreviations and acronyms.

Revised April 2024 Page 7 of 10





- Reference appendices within the text using letters (e.g., Appendix A). At the top of each appendix, label it "Appendix A" and so on.
- Include hyperlinks to relevant websites, videos or other resources. Verify hyperlinks are in working order in the final pdf format of the promotion portfolio.
- Consult the <u>Extension Educator Ranking Chart</u> as you write. Be sure to provide evidence of
 achievement in all criteria associated with the rank you are working to achieve. The
 promotion committee refers to this ranking chart when reviewing portfolios and must
 clearly see evidence of each of the criteria to successfully evaluate a candidate's readiness
 for promotion.

Section III A – Programmatic Goals

 Programmatic goals should be copied from the nominee's Annual Employee Feedback Form for each year in the current rank (assistant or associate). Each year, the employee's supervisor sets the individual's programmatic goals after considering employee input and goals, team goals, and organizational priorities and initiatives.

Section III B – Annual Accomplishment Reports

 Submit all annual accomplishment reports for each year in your current rank (assistant or associate).

Section III C - Other Major Creative Efforts

NOTE: Do not write more than one page on any one major creative effort.

- List other major creative efforts from most to least significant. Give dates and indicate how the efforts relate to your programmatic and/or Area of Expertise goals.
- Examples of creative efforts are videos, television appearances, feature stories, online courses, research projects or anything that may not be part of one of your major program accomplishments but is worthy of featuring in your portfolio.

Section IV – Leadership and Service Responsibilities and Achievements

- List and describe leadership responsibilities you have been involved in as an Extension professional in your current rank (assistant or associate). How does/did your involvement benefit the organization, UNH, and/or serve your clientele?
- List committees and boards to which you have provided service in your role as an Extension Educator in your current rank (assistant or associate). Describe any leadership roles and achievements while in service.
- If you have been a County Office Administrator and/or Area of Expertise chair, describe your accomplishments in these roles.

Revised April 2024 Page 8 of 10



Section V – Professional Competency and Development

 Use the <u>Professional Competency and Development</u> template to list areas of subject matter specialization important to your position. Indicate your level of competency: general working knowledge, competent, high level of competence, or recognized for outstanding leadership among Extension colleagues. Include professional development undertaken since hire or last promotion in alignment with your professional development plan. This form must be signed by the candidate and their program team leader.

Section VI - Administrative Forms

The program team leader will insert these forms into the portfolio after the candidate has completed their work. Forms must be signed by all parties. Digital signatures are acceptable.

- Promotion nomination
- Promotion evaluation by program team leader or supervisor
- Extension faculty promotion evaluation by department chair (Extension faculty only)

Section VII - Letters of Recommendation

The program team leader will insert letters into the portfolio after the candidate has completed their work so they remain confidential. Letters must be signed by the author. Digital signatures are acceptable.

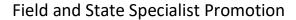
- Three (3) professional colleague letters of recommendation
- Six (6) clientele letters of recommendation. For candidates applying for promotion to full Extension educator, at least one client recommendation must be from outside the state.
- Graduate School dean letter of recommendation (for graduate faculty only)

Section VIII - Appendices

NOTE: Limit the appendices to a few KEY supporting documents, <u>15 pages maximum</u>.

- The table of contents must list all items in the appendices.
- Within the narrative, list appendices in order by letter (e.g., Appendix A, Appendix B, etc.).
- Make sure the appendices appear in order. Each one should be labeled "Appendix A" (or B, C, etc.) at the top so the reader knows which one they are reading.
- Do not include whole surveys, lengthy publications, or entire reports. If you want the reader to have the option of reading something that is not a summary or concise, provide a hyperlink and verify that it works.
- Examples of relevant appendices include:
 - o Course outlines and curricula
 - Non-peer-reviewed publications like fact sheets and research bulletins
 - Hyperlinks to peer-reviewed articles, videos, online courses, online resources
 - o Feature article you wrote that appeared in news media
 - Analysis or summary of program evaluation
 - Creative marketing effort

Revised April 2024 Page 9 of 10





- Examples of materials that should NOT be included in your appendices:
 - o News release of a workshop you have offered
 - o Certificates of completion
 - o Thank you letters or complimentary letters
 - o Routine newsletters with an article you have written
 - o Transcripts
 - o Whole program evaluations (summaries are fine)
 - Anything that can be hyperlinked within the narrative

Revised April 2024 Page 10 of 10